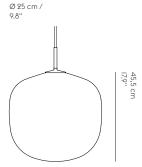


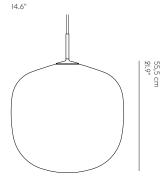
RIME PENDANT LAMP - EU VERSION

TAF STUDIO ON THE DESIGN "Designing simple things is often one of the hardest things to do. We wanted to create a simple lamp with a glass shape, giving it a soft expression while making its top and pendant tube as subtle as possible. We were inspired by the shape of acorns for the gentle lines of the pendant while hinting towards the shaded expression of ice and rime for the glass of the design, allowing for the light to shine slightly through with a refined touch. The Rime Pendant Lamp brings a timeless yet modern perspective to the archetypal light through its translucent shade and graphic form."

5.9° m Ø 12 cm / 4.7"



Ø 37 cm /



17.7"

Ø 45 cm /





DESIGNED BY / YEAR OF DESIGN TAF Studio / 2020

ABOUT THE DESIGNER

TAF Studio is a Stockholm-based design and architecture studio, founded by Gabriella Gustafson and Mattias Ståhlbom. The duo works within product and interior design.

CATEGORY Pendant lamp

ENVIRONMENT Indoor

COUNTRY OF PRODUCTION Poland

DESCRIPTION

Bringing a new perspective to the glass pendant lamp through its mouthblown, translucent glass that has been sandblasted for a refined surface expression. Designed with a characteristic form, complemented by a powder-coated top-part, pendant tube and cord in a matching color for a subtle touch.

MATERIAL

Mouthblown glass shade. Aluminum, powder coated top-piece and pendant tube. PVC cord.

CORD LENGTH 400 cm / I3'I''

BULB INCLUDED

Øl2: Yes Ø25, Ø37, Ø45: No

CEILING CAP INCLUDED

Yes - white Øl2 & Ø25: Ø 9 cm / 3.5" H 5,6 cm / 2.2" Ø37 & Ø45: Ø II cm / 4.3" H 3,5 cm / I.4"

DIMMABLE FUNCTION

Yes, if dimmable bulb is used.

CLEANING AND CARE

Clean with a moist cloth. If necessary use a little dish soap on the cloth.

GLOVES FOR MOUNTING THE DESIGN

The Rime Pendant Lamp is made in a unique semi-transparent glass that has been sandblasted. Included in the box with the Rime Pendant Lamp is a set of gloves that we recommend worn when mounting the design to care for the unique surface of the material. If the gloves are not worn when mounting the design, fingerprints might be seen on the surface of the design.



RIME PENDANT LAMP - EU VERSION

220 - 240V

50/60Hz

Max. 25W

220 - 240V

50/60Hz

Max. 40W

220 - 240V

50/60Hz

IP2O

Class I

l x E27

Max. 60W

IP2O

Class II

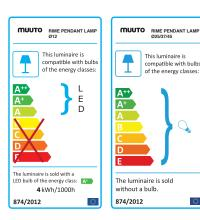
I x FI4

IP2O

Class II

I x G9





LAMP RATING Ø12

Voltage Frequency **IP** Rating Classification Socket

LAMP RATING Ø25

Voltage Frequency **IP** Rating Classification Socket

LAMP RATING Ø37 Voltaae Frequency **IP** Rating Classification Socket

Voltage	220 - 240V
Frequency	50/60Hz
IP Rating	IP2O
Classification	Class I
Socket	l x E97
	Max. 60W

LAMP RATING Ø45

equency	50/60Hz
Rating	IP2O
assification	Class I
ocket	I x E27
	Max. 60W

BULB SPECIFICATION Ø12

ltem G9 LED Watt 3 W Lumen 190 lm/W 2700K Kelvin Lumen Maintenance 20.000h CRI 90 Dimmable Yes **Risk Group** Except

BULB RECOMMENDATION Ø25

Lamp base F14 Ø45 X 80 mm Dimensions Light source shape P45 Recommended 400-800 lm (6-10 W LED) light output LED with opal or frosted Light source type diffuser

BULB RECOMMENDATION Ø37 Lamp base E27 Dimensions Ø60 X IIO mm Light source shape A6O Recommended 750-1500 lm (8-12 W LED) light output Light source type LED with opal or frosted diffuser

BULB RECOMMENDATION Ø45

Lamp base E27 Dimensions Ø77 X 145 mm Light source shape A67 Recommended 750-1500 lm (8-12 W LED) light output Light source type LED with opal or frosted diffuser

GENERAL STANDARDS & CERTIFICATES

EU/UK REACH Directive - EC/1907/2006

AUS/NZL

RCM. EN 60598-I and EN 60598-2-I (AUZ/NZ deviations)

ROHS Directive - 2011/65/EU amended RoHS 3 Directive 2015/863

ECO Design Directive - 245/2009/EC

WEEE Directive - 2012/19/EU

