PC

DESIGN BY PIERRE CHARPIN



Pierre Charpin's PC Task Lights series is a collection of refined and precisely engineered task lamps designed to provide focused light where needed. The lamps are constructed in aluminium, with a subtle sheen finish. The functional design conceals gas springs that enable the arms and head to hold their position wherever they are moved, and it features an integrated-touch dimmer switch with a memory function that controls brightness levels and automatically turns off after five hours. The PC Task Lights are available in a variety of size and colour options and are suitable for both contract and domestic markets.

PRODUCT DETAILS

- / Part of a progressive and technologically advanced lighting collection.
- / A family of multifunctional task lamps that can be used free standing, desk, clamp and wall mounted.
- / CE approved.
- / Integrated LED module included with an estimated life span of 25.000 hours of use.
- / Stepless touch dimmer.
- / Concealed gas springs.
- $\slash\hspace{-0.4em}$ The lamp is suitable for both private and office environments.
- / Qualified for contract use.



MATERIAL

LAMP BODY / Extruded aluminium arms with die cast aluminium joints.

LAMP SHADE / Spun aluminum.

LAMP BASE / Injection moulded ABS cover with internal sand cast iron counter weight. Powder coated steel base with foam pad protector underneath.

Cord / Silicone cable.

COLOUR

Please note that the colour codes are indicative.

Available in 3 different colours.

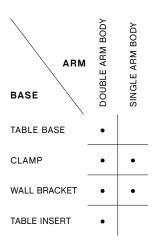
/ Soft black (RAL 9004) / Ash grey (RAL 7035) / Leaf green* (Pantone 350C)

Note that fixings, gaskets, soft TPE components and the cable are black for all colour options.



*PC Double Arm with table base is available in leaf green. Soft black and ash grey is available in all variants.

CONFIGURATIONS



DIMENSIONS

DOUBLE ARM WITH TABLE BASE WIDTH / 14 cm / 5.5" DEPTH / 55 cm / 21.7" HEIGHT / 42 cm / 16.5"

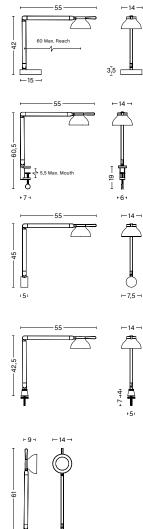
DOUBLE ARM WITH CLAMP WIDTH / 14 cm / 5.5" DEPTH / 55 cm / 21.7" HEIGHT / 60,5 cm / 23.8"

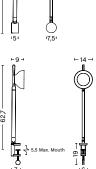
DOUBLE ARM WITH WALL BRACKET WIDTH / 14 cm / 5.5" DEPTH / 55 cm / 21.7" HEIGHT / 45 cm / 17.7"

DOUBLE ARM WITH TABLE INSERT WIDTH / 14 cm / 5.5" DEPTH / 55 cm / 21.7" HEIGHT / 42,5 cm / 16.7"

SINGLE ARM WITH WALL BRACKET WIDTH / 14 cm / 5.5" DEPTH / 9 cm / 3.5" HEIGHT / 61 cm / 24"

SINGLE ARM WITH CLAMP WIDTH / 14 cm / 5.5" DEPTH / 9 cm / 3.5" HEIGHT / 62,7 cm / 24.7"





TECHNICAL SPECIFICATIONS

/ LIGHT SOURCE / Integrated LED

/ POWER / 5,7W

/ DIMMABLE / Yes

/ POWER SUPPLY / 220-240V AC at 50-60Hz

UK/EU plug mounted adapter

/ CORD LENGTH / 200 cm

/ SWITCH / Stepless touch dimmer

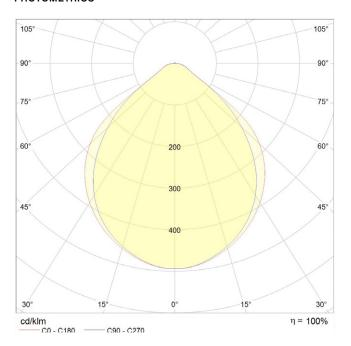
TEST SPECIFICATIONS*

/ FLUX (lumens) / 407lm

/ CCT & CRI / The levels will vary depending on the type of bulb used in the lamp.

*Photometrics and the specification shown is taken using the integrated LED light source fitted in the production luminaire.

PHOTOMETRICS



CERTIFICATIONS

CE approved: This product has been assessed and complies with the essential requirements of the relevant European directives.















Tested according to the following European EN / IEC standards which relate specifically to electrical lighting products including:

/ EN 55015:2013 (radio disturbance)

/ EN 61547:2009 (EMC immunity)

/ EN 61000-3-2:2014 (EMC compatibility)

/ EN 61000-3-3:2013 (EMC compatibility)

/ EN 60598-2-4:1997 (portable luminaires)

/ EN 60598-1:2015 (general requirements)

/ EN 62493:2010 (human exposure to EMC)

DOWNLOADS

Packshots and lifestyle photos, 2D / 3D files, care and maintenance instructions, CE attestation of conformity certificates, product fact sheets, and product presentations are available in our Image Bank at hay.com.

Link to downloads..

